

# **ANLY TIMER**

## ASY-4DR MULTI-FUNCTION DIGITAL TIMER



## CHARACTERISTICS :

- Eleven field-selectable output modes accommodate a wide variety of applications
- 7-segment-display for clear display and effective monitoring
- All parameters set by scrollthrough menus accessed from the front panel
- Field-selectable time ranges from 0.001 second to 9999 hours
- Precision control possible to 0.001 second
- Four levels of key protection provided
- Count Up or Count Down mode user selectable
- Memory function available
- CE certified

## **SPECIFICATION**:

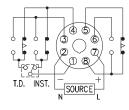
Operating voltage	AC/DC(V): 12-48 or 100-240	
Allowable operating voltage range	85~110% of rated operating voltage	
Rated frequency	50 / 60 Hz	
Contact rating	250VAC 5A (resistive load)	
Reset time	MAX 0.1s	
Reset time	Approx. 2.5VA	
Life	Mechanical: 5,000,000 times Electrical: 100,000 times	
Ambient temperature	$-10 \sim +50^{\circ}$ C (without condensation & freezing)	
Ambient humidity	MAX 85% RH (without condensation)	
Altitude	MAX 2000m	
Weight	Approx. 150g	

Туре	ASY-4DRN	ASY-4DRY	ASY-4DRGN	ASY-4DRGY
Time range	9.999s / 99.99s / 999.9s / 9999s / 999.9m / 9999m / 999.9h / 9999h / 99m59s / 99h59m			
Output contact	2C Delayed or 2C Inst.+Delayed		G Type	
Memory			0	0
External Reset			0	0
External Start			0	$\bigcirc$

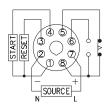
## **TYPE SELECTION :**

## CONNECTION :

#### ASY-4DR

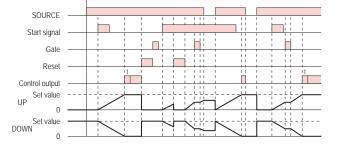


## ASY-4DRG



### **TIMING CHART :**

#### Output mode **A** : Signal ON delay 1 (Timer resets when power comes ON.)

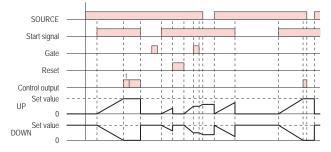


Timing starts when the start signal goes ON.

While the start signal is ON, the timer starts when the power comes ON or when the reset input goes OFF.

The control output is controlled using a sustained or one-shot time period.

#### Output mode **A-1** : Signal ON delay 2 (Timer resets when power comes ON.)

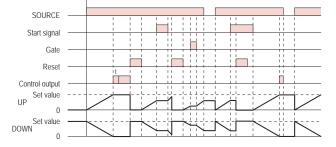


Timing starts when the start signal goes ON, and is reset when the start signal goes OFF.

While the start signal is ON, the timer starts when the power comes ON or when the reset input goes OFF.

The control output is controlled using a sustained or one-shot time period.

#### Output mode **A-2** : Power ON delay 1 (Timer resets when power comes ON.)

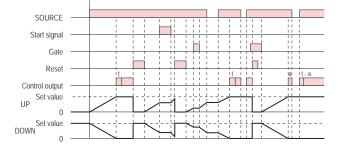


Timing starts when the reset input goes OFF.

The start signal disables the timing function ( ie., same function as the gate input).

The control output is controlled using a sustained or one-shot time period.

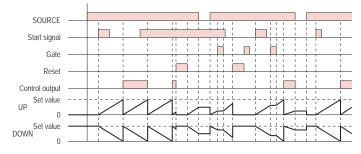
#### Output mode A-3 : Power ON delay 2 (Timer dose not reset when power comes ON.)



Timing starts when the reset input goes OFF.

The start signal disables the timing function ( ie., same function as the gate input).

The control output is controlled using a sustained or one-shot time period.



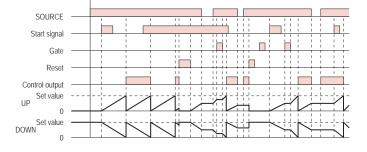
#### Output mode **B** : Repeat cycle 1 (Timer resets when power comes ON.)

Timing starts when the start signal goes ON.

The status of the control output is reversed when time is up (OFF at start).

While the start signal is ON, the timer starts when the power comes ON or when the reset input goes OFF.

#### Output mode **B-1** : Repeat cycle 2 (Timer dose not reset when power comes ON.)

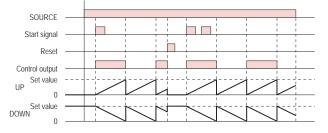


Timing starts when the start signal goes ON.

The status of the control output is reversed when time is up (OFF at start).

While the start signal is ON, the timer starts when the power comes ON or when the reset input goes OFF.

#### Output mode **B-2** : Repeat cycle ON start (Timer resets when power comes ON.)

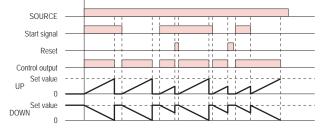


Timing starts when the start signal goes ON.

The status of the control output is reversed when time is up (OFF at start).

While the start signal is ON, the timer starts when the power comes ON or when the reset input goes OFF.

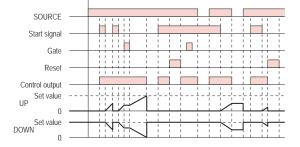
#### Output mode C : Signal ON/OFF delay (Timer resets when power comes ON.)



Timing starts when the start signal goes ON or OFF.

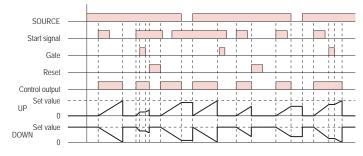
The status of the control output is ON when the start signal goes ON or OFF.

#### Output mode **D** : Signal OFF delay (Timer resets when power comes ON.)



The control output is ON when the start signal is ON(except when the power is OFF or the reset is ON).

The timer is reset when the time is up.



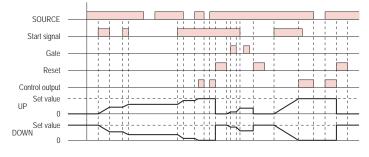
#### Output mode **E** : Interval (Timer resets when power comes ON.)

Timing starts when the start signal comes ON.

The control output is reset when time is up.

While the start signal is ON, the timer starts when power comes ON or when the reset input goes OFF.

#### Output mode **F** : Cumulative (Timer does not reset when power comes ON.)

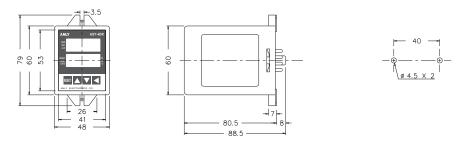


Start signal enables timing (timing is stopped when the start signal is OFF or when the power is OFF)

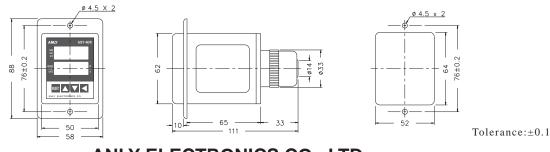
A sustained control output is used.

## **DIMENSIONS** : (mm)

#### N type(Surface Mounting): Using 8PFA Socket



#### Y type(Flush Mounting): Using US-08 Socket or P3G-08 Socket



## ANLY ELECTRONICS CO., LTD.

http://www.anly.com.tw

(	TAIWAN MAIN OFFICE : ANLY ELECTRONICS CO., LTD.				
	TAIWAN MAIN OFFICE : ANLY ELECTRONICS CO., LTD. No.19, Lane 202, Fushou St., Xinzhuang Dist., New Taipei City 242, Taiwan				
	TEL: +886-2-2996-3202 FAX: +886-2-2996-2017				
	HONG KONG OFFICE : ANLY ELECTRONICS (HK) LTD.				
	Flat K, 13/F, Edward Mansion, 141 Prince Edward Road W., Kowloon, Hong Kong				
	TEL: +852-2397-2505 FAX: +852-2397-6080				
	CHINA OFFICE : ANLY TECHNOLOGY (WUXI) CO., LTD.				
	2F, Building A, Plot 1, No. 28, Zhanhong Rd., Xinwu Dist., Wuxi, Jiangsu, P.R.China				
	TEL: +86-510-85304801~3				
	MALAYSIA OFFICE : JUSTY ELECTRONICS (M) SDN, BHD.				
	No.1, Jalan 6/89B, Kawasan Perindustrian Trisegi, Batu 3 1/2 Off Jalan Sungei Besi, 57100 Kuala Lumpur, Malaysia				
	TEL: +60-3-7983-5758 FAX: +60-3-7981-5052				
	JI. Pangeran Jayakarta 117/B9, Jakarta Pusat, 10730 Indonesia				
	TEL: +62-21-624-8436 FAX: +62-21-626-1228				